#### **Product data sheet**

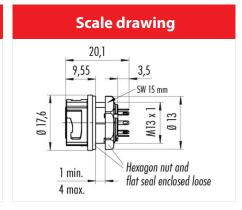
# Miniature connectors

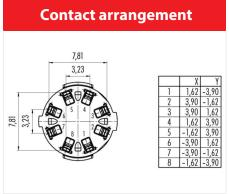


Product description Contacts: 8, female panel mount connector, solder

Area Bayonet NCC Series 770 Order number 09 0774 000 08

# Illustration





You can find the component part drawing and assembly instructions on the next page.

# **Technical data**

## **General values**

Connector design Connector locking system Termination Wire gauge (mm) Wire gauge (AWG) Upper limit temperature Lower limit temperature

female panel mount connector Bayonet solder 0,25 mm² max. 24 85 °C -25 °C

## **Electrical values**

Rated current (40 °C) 2 A Rated voltage 175 V Rated impulse voltage 1750 V Pollution degree Overvoltage category П Insulating material group  $\leq$  15 m $\Omega$ Volume resistivity Insulation resistance  $\geq 10^{10}\Omega$ Shielding is not possible EMC compliance IP67 Degree of protection > 5000 Mating cycles Mechanical operation

#### **Material**

Contact material CuSn (bronze)
Contact plating Au (gold)
Contact body material PA (UL 94 V-0)
Housing material PA

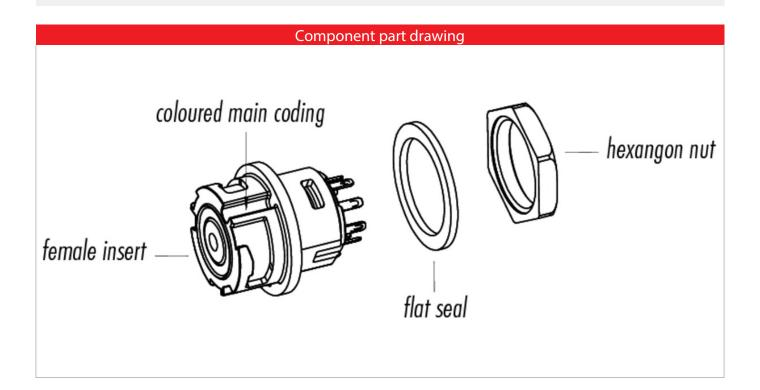
# **Product data sheet**

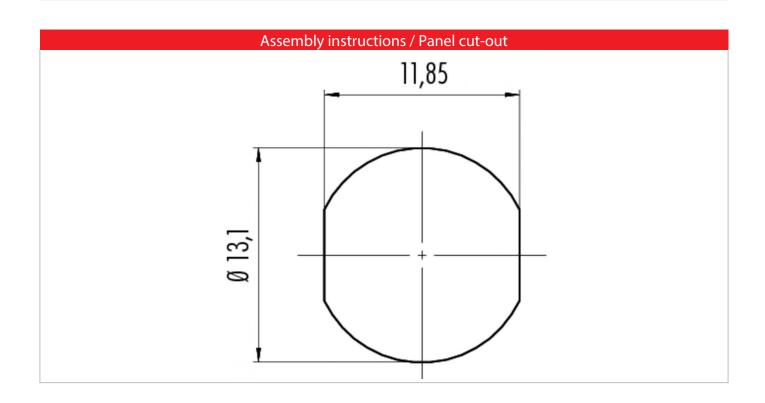
# Miniature connectors



Product description Contacts: 8, female panel mount connector, solder

Area Bayonet NCC Series 770 Order number 09 0774 000 08





## **Product data sheet**

# Miniature connectors



Product description Contacts: 8, female panel mount connector, solder

Area Bayonet NCC Series 770 Order number 09 0774 000 08

# Security notices

The connector must not be connected or separated under load. Non-observance and incorrect use can result in personal injury.

The connectors are designed for use in plant, control system and electrical equipment. The end user is responsible for checking whether the connectors are suitable for use in other applications.

Connectors with degree of protection IP 67 and IP 68 are not suitable for use under water. When used outdoors, the connectors must be separately protected against corrosion. For further information about IP degrees of protection refer to 'Technical support' in the Download Centre.